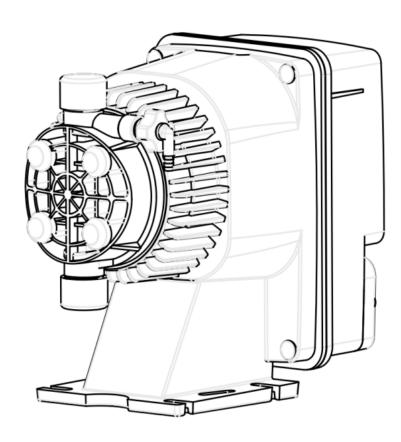


DOSING PUMP **Tekba EML** SERIES - Solenoid dosing pump



Technical characteristics

Flow rates: from 2.5 to 110 l/hMax back pressure: up to 20 bar

• Power supply:

100÷240 Vac - 50/60 Hz

Stroke rate: from 120 to 300 strokes/minute

Pump head: PVDFDiaphragm: PTFE

 External Enclosure: PP reinforced with fiber glass protection degree IP65

Manually priming valve

Stroke length manually adjustable

Seko Tekba EML Series is a digital dosing pump with constant flow rate, which is manually adjustable by a keyboard (frequency) and a knob (stroke length) mounted on the rear panel.

With only 4 sizes that pump can cover a wide range of performances, having a flow rate range from 2.5 to 110 l/h and a back pressure from 0.1 to 20 bar. The power supply is $100 \div 240$ Vac -50/60 Hz therefore the same pump can operate with different supply voltage.


The standard pump head is in PVDF, therefore high chemical compatibility with several liquids end.

All Tekba series are equipped with a manually priming pump for the start up.

The pump is furnished with a complete standard installation kit, which includes: PVDF foot filter and injection valve, PVC suction tube, PE delivery tube.



DOSING PUMP **Tekba EML** SERIES - Solenoid dosing pump





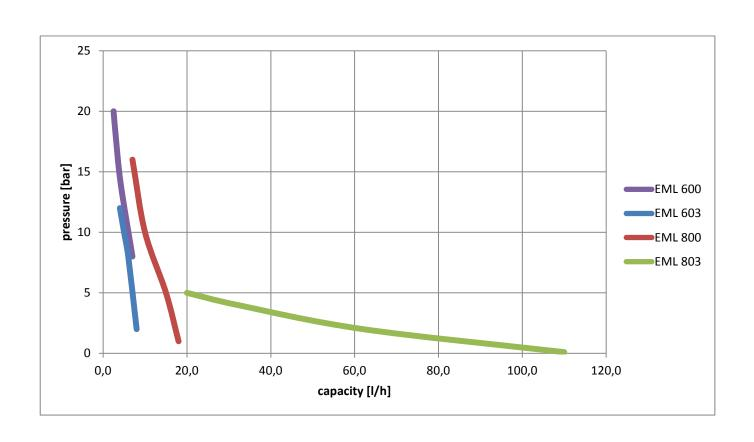


DOSING PUMP **Tekba EML** SERIES - Solenoid dosing pump

HYDRAULIC CHARACTERISTICS

Pump Model		Flow Rate	e Frequency max [stroke/min]	Stroke capacity	Conn [m		Power supply	Consumption [W]	
		į. j		[cc/stroke]	Suction	uction Discharge		Min	Max
EML 600	20	2,5	120	0,35	4/6	4/7	100÷240 Vac		
	18	3,0		0,42				14,0	19,0
	14	4,2		0,58					
	8	7,0		0,97					
EML 603	12	4,0	160	0,42	4/6	4/6	100÷240 Vac		
	10	5,0		0,52				17,0	22,0
	8	6,0		0,63					
	2	8,0		0,83					
EML 800	16	7,0	300	0,39	4/6	4/6	100÷240 Vac	22,0	33,0
	10	10,0		0,56					
	5	15,0		0,83					
	1	18,0		1					
EML 803	5	20,0	300	1,11	8/12	8/12	100÷240 Vac		
	4	32,0		1,78				29,0	37,0
	2	62,0		3,44					
	0,1	110,0		6,11					

^{*}Minimum consumption at 0 bar of back pressure (Patented)



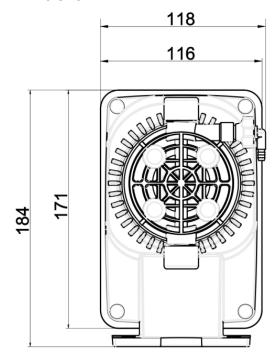


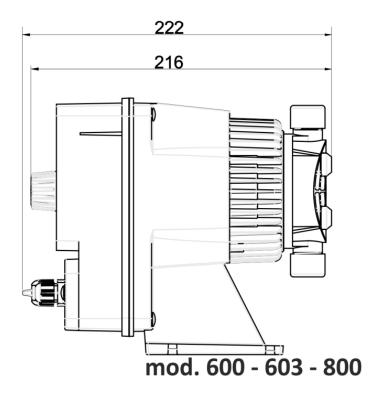


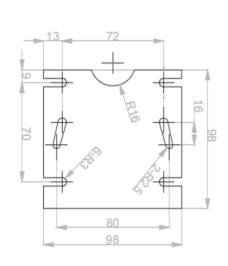
DOSING PUMP

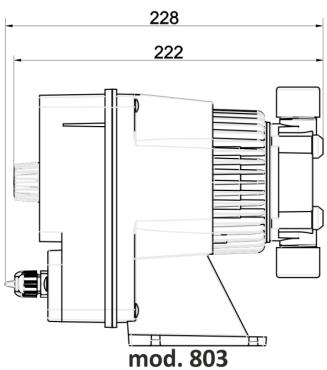
Tekba EML SERIES - Solenoid dosing pump

DIMENSIONS









INSTALLATION KIT

PVDF

PVDF foot filter
PVDF injection valve
PVC suction tube (4 m)
PE delivery tube (2 m)

